INTERNAL QUALITY ASSURANCE CELL (IQAC)

Annual Quality Assurance Report (AQAR) 2013-14



Government post Graduate college Berinag, Uttarakhand

Submitted to

NATIONAL ASSESSMENT AND ACCREDITATION COUNCIL

Bengaluru - 560 072

262531 pgcollegeberinag@gmail.com 05964-244641 Dr. D.K. Pande 05694-244641 9719413050 Dr. J.N. Pant Name of the IQAC Co-ordinator: 9411347657

Part – A

I. Details of the Institution

Mobile:

Govt. P.G.College Berinag 1.1 Name of the Institution P.O. Berinag 1.2 Address Line 1 Berinag Address Line 2 **District- Pithoragarh** City/Town Uttarakhand State Pin Code Institution e-mail address Contact Nos. Name of the Head of the Institution: Tel. No. with STD Code: Mobile:

IQAC e-mail address:

pgcollegeberinag@gmail.com

1.3 NAAC Track ID (For ex. MHCOGN 18879)

UACOGN11735

EC/33/305 dated 16-9-2004

- 1.4 NAAC Executive Committee No. & Date: (For Example EC/32/A&A/143 dated 3-5-2004. This EC no. is available in the right corner- bottom of your institution's Accreditation Certificate)
- 1.5 Website address:

www.gpgcberinag.org

Web-link of the AQAR:

gpgcbering.org/AQAR2013-14.doc

For ex. http://www.ladykeanecollege.edu.in/AQAR2012-13.doc

1.6 Accreditation Details

S1 No	Cuala	Crada	CCDA	Year of	Validity
Sl. No.	Cycle	Grade CGPA	Accreditation	Period	
1	1 st Cycle	B+		2004	2009
2	2 nd Cycle				
3	3 rd Cycle				
4	4 th Cycle				

1.7 Date of Establishment of IQAC :

DD/MM/YYYY

24/10/2013

1.8 AQAR for the year (for example 2010-11)

2013-14

Accreditation by NAAC ((for example)	ple AQAR 2010-11submitted to NAAC on 12-10-2011)
i. AQAR	(DD/MM/YYYY)4
ii. AQAR	(DD/MM/YYYY)
iii. AQAR	(DD/MM/YYYY)
iv. AQAR	(DD/MM/YYYY)
1.10 Institutional Status	
University	State 🗸 Central 🗌 Deemed 🗌 Private 🦳
Affiliated College	Yes 🗸 No
Constituent College	Yes No 🗸
Autonomous college of UGC	Yes No
Constituent College Autonomous college of UGC	Yes No 🗸 Yes No 🗸

1.9 Details of the previous year's AQAR submitted to NAAC after the latest Assessment and Accreditation by NAAC (*(for example AQAR 2010-11submitted to NAAC on 12-10-2011)*

Regulatory Agency a	pproved Institution	Yes No 🗸
(eg. AICTE, BCI, MC	CI, PCI, NCI)	
Type of Institution	Co-education	Men Women
	Urban	Rural 🗸 Tribal
Financial Status	Grant-in-aid	UGC 2(f) J UGC 12B J
	Grant-in-aid + Self Finan	ancing Totally Self-financing
1.11 Type of Faculty/Pr	ogramme	
Arts	Science Commer	rce Law PEI (Phys Edu)
TEI (Edu)	Engineering Hea	ealth Science Management
Others (Spec	cify)	
1.12 Name of the Affilia	ating University (for the C	Colleges) Kumaun University, Nainital

l

1.13 Special status conferred by Central/ State Government-- UGC/CSIR/DST/DBT/ICMR etc

Autonomy by State/Central Govt. / University	-		
University with Potential for Excellence	-	UGC-CPE	-
DST Star Scheme	-	UGC-CE	-
UGC-Special Assistance Programme	-	DST-FIST	-
UGC-Innovative PG programmes	-	Any other (Specify)	-
UGC-COP Programmes 2. IQAC Composition and Activit			
2.1 No. of Teachers	5		
2.2 No. of Administrative/Technical staff	-		
2.3 No. of students	-		
2.4 No. of Management representatives	-		
2.5 No. of Alumni	-		
2. 6 No. of any other stakeholder and			
community representatives	-		
2.7 No. of Employers/ Industrialists	-		
2.8 No. of other External Experts	-		
2.9 Total No. of members	5		
2.10 No. of IQAC meetings held 01 (A	Annexure-01)]	
2.11 No. of meetings with various stakeholders:	No	Faculty	

Non-Teaching Staff Students Alumni Others
2.12 Has IQAC received any funding from UGC during the year? Yes No
If yes, mention the amount
2.13 Seminars and Conferences (only quality related)
(i) No. of Seminars/Conferences/ Workshops/Symposia organized by the IQAC
Total Nos. 0 International National State Institution Level
(ii) Themes
2.14 Significant Activities and contributions made by IQAC
-

2.15 Plan of Action by IQAC/Outcome

The plan of action chalked out by the IQAC in the beginning of the year towards quality enhancement and the outcome achieved by the end of the year *

Plan of Action	Achievements
75% attendance is compulsory in	Maximum students participated in all
BA/B.Sc. assignments and	activities in the college.
Presentation for PG level.	
* Attach the Academic Calendar of	the year as Annexure.

2.15 Whether the AQAR was placed in statutory body Yes No 🗸
Management Syndicate Any other body
Provide the details of the action taken

Part – B

Criterion – I

I. Curricular Aspects

Level of the Programme	Number of existing Programmes	Number of programmes added during the year	Number of self-financing programmes	Number of value added / Career Oriented programmes
PhD				
PG	09	Nil	Nil	Nil
UG	14	Nil	01	Nil
PG Diploma				
Advanced Diploma				
Diploma				
Certificate		Nil	Nil	Nil
Others		Nil	Nil	Nil
Total	21		01	
Interdisciplinary				
Innovative				

1.1 Details about Academic Programmes

1.2 (i) Flexibility of the Curriculum: CBCS/Core/Elective option / Open options (ii) Pattern of programmes:

Pattern	Number of programmes
Semester	09 (09 in PG)
Trimester	Nil
Annual	15

 1.3 Feedback from stakeholders*
 Alumni
 Parents
 Employers
 Students

 (On all aspects)
 Mode of feedback
 :
 Online
 Manual
 Co-operating schools (for PEI)

*Please provide an analysis of the feedback in the Annexure

1.4 Whether there is any revision/update of regulation or syllabi, if yes, mention their salient aspects.

1.5 Any new Department/Centre introduced during the year. If yes, give details.

Criterion – II

2. Teaching, Learning and Evaluation

2.1 Total No. of	
permanent faculty	

Total	Asst. Professors	Associate Professors	Professors	Others
04	03	01	0	-

2.2 No. of permanent faculty with Ph.D.

2.3 No. of Faculty Positions
Recruited (R) and Vacant (V)
during the year

ſ	Asst.		Associa	ite	Profes	sors	Others		Total	
	Profes	sors	Profess	ors						
Ī	R	V	R	V	R	V	R	V	R	V
-	Nil	26	Nil	Nil	Nil	Nil	Nil	Nil	Nil	26

-

13

2.4 No. of Guest and Visiting faculty and Temporary faculty

2.5 Faculty participation in conferences and symposia:

No. of Faculty	International level	National level	State level
Attended			
Presented papers		01	
Resource Persons			

03

2.6 Innovative processes adopted by the institution in Teaching and Learning:

open group Discussion .

- 2.7 Total No. of actual teaching days during this academic year
- >180
- 2.8 Examination/ Evaluation Reforms initiated by the Institution (for example: Open Book Examination, Bar Coding, Double Valuation, Photocopy, Online Multiple Choice Questions)
- 2.9 No. of faculty members involved in curriculum restructuring/revision/syllabus development as member of Board of Study/Faculty/Curriculum Development workshop

2.10 Average percentage of attendance of students

>75

2.11 Course/Programme wise

distribution of pass percentage : Session 2013-14

Title of the Programme	Total no. of students		D	ivision		
	appeared	Distinction %	I %	II %	III %	Pass %
BA I Year Hindi Language	388	-	6.25	81.25	12.5	82.47
BA I Year Hindi Literature	371	-	7.71	89.49	2.85	94.33
BA II Hindi Literature	370	-	8.33	88.61	3.00	97.29
BA III Year Hindi Literature	190	-	15.05	81.72	3.22	97.89
MA I Sem Hindi Literature	22	-	36.36	63.64	-	100
MA II Sem Hindi Literature	17	-	13.33	86.66	-	88.23
MA III Sem Hindi Literature	12	-	25	75	-	100
MA IV Sem Hindi Literature	12	-	25	75	-	100
BA I Year Geography	02	-	-	100	-	100
BA II Year Geography	09	-	-	100	-	100
BA III Year Geography	11	-	63.63	36.36	-	100
BA I Year Economics	27	-	-	44.40	14.60	59
BA II Year Economics	18	-	-	33.33	11.11	44.44
BA III year Economics	8	-	50	37.50	-	87.50
BA I Year Music	24	-	12.50	87.50	-	100
BA II Year Music	05	-	20	80	-	100
BA III year Music	04	-	25	75	-	100
BA I year Sociology	243	-	7.81	68.31	14.81	90.94
BA II Year Sociology	124	-	6.45	74.19	14.51	95.16
BA III Year Sociology	131	-	6.87	74.04	10.68	91.60
MAIV Sem Sociology	01	-	-	100	-	100
BA I year Political Science	261	-	11.49	74.71	1.91	88.12
BA II Year Political Science	217	-	8.75	80.18	2.76	91.70
BA III Year Political Science	77	-	38.96	61.04	-	100
MAI Political Science	06	-	-	100	-	100
MAII Political Science	06	-	-	100	-	100
MAIII Political Science	01	-	-	100	-	100
MAIV Political Science	01	-	-	100	-	100
BA I Year English Language	54	-	14.81	55.55	12.96	83.33
BA I Year English Literature	61	-	-	62.29	22.95	85.24
BA II Year Engliash Literature	23	-	-	60.50	34.78	95.65
BA III Year English Literature	23	-	-	52.17	43.47	95.65
BA I year History	268	-	30.59	42.91	16.04	89.54
BA II Year History	165	-	29.69	53.93	7.29	90.89
BA III year History	191	-	21.89	63.35	10.47	95.80
MA II Sem History	9	-	33	67	-	100

MA IV Sem History	11	-	27	73	-	100
BA I Year Sanskrit	135	-	29.81	39.25	39.25	88.23
BA II Year Sanskrit	147	-	40.13	31.29	31.29	85.96
BA III year Sanskrit	83	3.61	40.96	31.32	31.32	93.25
B.Sc. I Year Mathematics	40	-	-	10	15	25
B.Sc. II Year Mathematics	10	-	20	60	20	100
B.Sc. III Year Mathematics	7	-	14.28	14.28	62.5	100
B.Sc. I Year Physics	20	-	60	40	-	100
B.Sc. II Year Physics	33	-	40	60	-	100
B.Sc. III Year Physics	13	-	51	49	-	100
M.Sc. I Sem Physics	01	-	-	-	100	100
M.Sc. II Sem Physics	01	-	-	-	100	100
M.Sc. III Sem Physics	01	-	-	-	100	100
M.Sc. IV Sem Physics	01	-	-	-	100	100
B.Sc. I Year Chemistry	76	-	15	35	-	50
B.Sc. II Year Chemistry	17	-	-	-	89	89
B.Sc. III Year Chemistry	13	-	50	50	-	100
M.Sc. I Sem Chemistry	02	-	-	100	-	100
M.Sc. III Sem Chemistry	01	-	-	100	-	100
B.Sc. I Year Zoology	46	-	10.86	10.86	21.73	43.47
B.Sc. II Year Zoology	09	-	33.33	66.66	-	100
B.Sc. III Year Zoology	06	-	16.67	66.67	-	83.34
B.Sc. I Year Botany	46	-	10.8	32.6	-	43.8
B.Sc. II Year Botany	9	-	22.20	77.70	-	100
B.Sc. III Year Botany	6	-	50	50	-	100
M.Sc. I Sem Botany	2	-	-	100	-	100
M.Sc. II Sem Botany	3	-	-	100	-	100
M.Sc. III Sem Botany	2	-	50	50	-	100
M.Sc. IV Sem Botany	2	-	-	100	-	100
B.ED.	93	-	51.61	48.39	-	100

 $2.12 \ How \ does \ IQAC \ Contribute/Monitor/Evaluate \ the \ Teaching \ \& \ Learning \ processes:$

Faculty / Staff Development Programmes	Number of faculty benefitted
Refresher courses	Nil
UGC – Faculty Improvement Programme	Nil
HRD programmes	Nil
Orientation programmes	Nil
Faculty exchange programme	Nil
Staff training conducted by the university	Nil
Staff training conducted by other institutions	Nil
Summer / Winter schools, Workshops, etc.	Nil
Others	Nil

2.14 Details of Administrative and Technical staff

Category	Number of Permanent Employees	Number of Vacant Positions	Number of permanent positions filled during the Year	Number of positions filled temporarily
Administrative Staff	16	08	Nil	02
Technical Staff	02	08	Nil	Nil

Criterion – III

Nil

3. Research, Consultancy and Extension

3.1 Initiatives of the IQAC in Sensitizing/Promoting Research Climate in the institution

3.2	Details regarding major projects

	Completed	Ongoing	Sanctioned	Submitted
Number	Nil	Nil	Nil	Nil
Outlay in Rs. Lakhs	Nil	Nil	Nil	Nil

3.3 Details regarding minor projects

	Completed	Ongoing	Sanctioned	Submitted
Number	Nil	Nil	Nil	Nil
Outlay in Rs. Lakhs	Nil	Nil	Nil	Nil

3.4 Details on research publications

	International	National	Others
Peer Review Journals	Nil	Nil	Nil
Non-Peer Review Journals	Nil	Nil	Nil
e-Journals	Nil	Nil	Nil
Conference proceedings	Nil	Nil	Nil

3.5 Details on Impact factor of publications:

 Range
 Average
 h-index
 Nos. in SCOPUS

3.6 Research funds sanctioned and received from various funding agencies, industry and other organisations

Nature of the Project	Duration	Name of the	Total grant	Received
Nature of the Project	Year	funding Agency	sanctioned	
Major projects	Nil	Nil	Nil	Nil
Minor Projects	Nil	Nil	Nil	Nil
Interdisciplinary Projects	Nil	Nil	Nil	Nil

Projects sponsored by the University/ College Nil Nil Nil Nil Students research projects (other than computent by the University) Nil Nil Nil Nil Any other(Specify) Nil Nil Nil Nil Nil Total Nil Nil Nil Nil Nil 3.7 No. of books published i) With ISBN No. Nil Nil Nil 3.7 No. of books published i) With out ISBN No. Nil Nil Nil 3.8 No. of University Departments receiving funds from UGC-SAP Nil CAS Nil DST-FTST Nil JPE DPE DBT Scheme/funds - 3.9 For colleges Autonomy CPE DBT Star Scheme . . . 3.10 Revenue generated through consultancy Nil Nil Nil Nil Nil Nil 3.11 No. of conferences Level International National State University College organized by the Institution Sponsoring Nil Nil Nil Nil Nil		Industry sponsored	l	Nil		Nil		Nil		Nil		
Students research projects (other due computery by the Conversity) Nil Nil Nil Nil Nil Any other(Specify) Nil Nil Nil Nil Nil Nil Nil Total Nil Nil Nil Nil Nil Nil Nil 3.7 No. of books published i) With ISBN No. Nil Chapters in Edited Books Nil 3.8 No. of University Departments receiving funds from UGC-SAP Nil DST-FIST Nil JPE				Nil		Nil		Nil		Nil		
Any other(specify) Nil Nil Nil Nil Total Nil Nil Nil Nil 3.7 No. of books published i) With ISBN No. Nil Chapters in Edited Books Nil ii) Without ISBN No. Nil State Nil Nil 3.8 No. of University Departments receiving funds from UGC-SAP Nil DST-FIST Nil DPE - DBT Scheme/funds - - 3.9 For colleges Autonomy CPE DBT Star Scheme - INSPIRE CE Any Other (specify) - 3.10 Revenue generated through consultancy Nil Nil Nil Nil 3.10 Revenue generated through consultancy Nil Nil Nil Nil 3.10 Revenue generated through consultancy Nil Nil Nil Nil 3.11 No. of conferences organized by the Institution Level International National State University College 3.12 No. of faculty served as experts, chairpersons or resource persons Nil Nil Nil Nil 3.13 No. of collaborations International Nati		Students research p	projects	Nil		Nil		Nil		Nil		
1 Otal		Any other(Specify))	Nil		Nil		Nil		Nil	Nil	
ii) Without ISBN No. Nil 3.8 No. of University Departments receiving funds from UGC-SAP Nil CAS Nil DST-FIST Nil DPE - DBT Scheme/funds - 3.9 For colleges Autonomy CPE - DBT Star Scheme - 3.9 For colleges Autonomy CPE - DBT Star Scheme - INSPIRE CE - Any Other (specify) - 3.10 Revenue generated through consultancy Nil - - 3.11 No. of conferences organized by the Institution Level International National State University College 3.12 No. of faculty served as experts, chairpersons or resource persons Nil - - - - 3.13 No. of collaborations International National - Any other - - 3.14 No. of linkages created during this year - <		Total		Nil		Nil		Nil		Nil		
organized by the Institution Number Nil	ii) Without ISBN No. Nil 3.8 No. of University Departments receiving funds from UGC-SAP Nil CAS Nil DST-FIST Nil DPE - DBT Scheme/funds - 3.9 For colleges Autonomy - CPE - DBT Star Scheme - INSPIRE - CE - Any Other (specify) -											
organized by the Institution Number Nil												
organized by the Institution Sponsoring agencies Nil Nil Nil Nil Nil 3.12 No. of faculty served as experts, chairpersons or resource persons Nil Nil Nil Nil 3.13 No. of collaborations International _ National _ Any other _ 3.14 No. of linkages created during this year _ _ _ _ _ _ 3.15 Total budget for research for current year in lakhs : _ _ _ _ _ _ From Funding agency _ _ _ _ _ _ _ _	3.111	No. of conferences	F				onal			1	ersity	
agencies	or	ganized by the Instit	ution									
3.13 No. of collaborations International National Any other 3.14 No. of linkages created during this year 3.15 Total budget for research for current year in lakhs : From Funding agency From Management of University/College				_	-	Nil		Nil	Nil	Nil		Nil
3.14 No. of linkages created during this year	3.12 N	lo. of faculty served	as exper	rts, chai	irpersor	is or resou	rce p	ersons	Nil			
3.15 Total budget for research for current year in lakhs : From Funding agency From Management of University/College	3.13 N	lo. of collaborations		Int	ternatio	nal _	Na	tional _		Any ot	her	-
From Funding agency From Management of University/College	3.14 N	lo. of linkages create	ed during	g this y	ear	-]				Ľ	
	3.15 T	otal budget for resea	arch for	current	year in	lakhs :						
Total -	Fre	om Funding agency	-		From	Manageme	ent of	Universit	y/College	e _		
	To	tal	-									

3.16 No. of patents received this year

Type of Patent		Number
National	Applied	-
Inational	Granted	-
International	Applied	-
International	Granted	-
Commercialised	Applied	-
Commercianseu	Granted	-

Nil

3.17 No. of research awards/ recognitions received by faculty and research fellows Of the institute in the year

Total	International	National	State	University	Dist	College
Nil						

3.18 No. of faculty from the Institution who are Ph. D. Guides and students registered under them

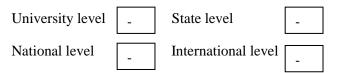
Nil	

3.19 No. of Ph.D. awarded by faculty from the Institution

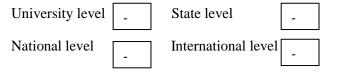
3.20 No. of Research scholars receiving the Fellowships (Newly enrolled + existing ones)

JRF	-	SRF	-	Project Fellows	-	Any other	-
				·		1	


3.21 No. of students Participated in NSS events:



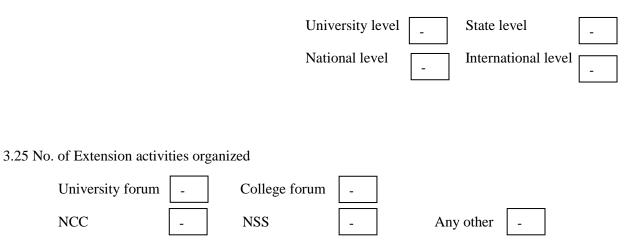
3.22 No. of students participated in NCC events:



3.23 No. of Awards won in NSS:



3.24 No. of Awards won in NCC:



3.26 Major Activities during the year in the sphere of extension activities and Institutional Social Responsibility

• NSS camp one day and seven days in local and rural area community.

Criterion – IV 4. Infrastructure and Learning Resources

4.1 Details of increase in infrastructure facilities:

Facilities	Existing	Newly created	Source of	Total
			Fund	
Campus area	13.5 Acre	-	-	13.5Acre
Class rooms	09	-	-	09
Laboratories	09	-	-	09
Seminar Halls	01	-	-	01
No. of important equipments purchased $(\geq 1-0 \text{ lakh})$ during the current year.	-	-	-	-
Value of the equipment purchased during the year (Rs. in Lakhs)	-	-	-	-
Others	-	-	-	-

4.2 Computerization of administration and library

Administrative office is computerized.

4.3 Library services:

	Exis	Existing		added	Total		
	No.	Value	No.	Value	No.	Value	
Text Books	31392	-	2312	-	33704	-	
Reference Books	1774	-		-	1774	-	
e-Books	-	-	-	-	-	-	
Journals	-	-	-	-	-	-	
e-Journals	-	-	-	-	-	-	
Digital Database	-	-	-	-	-	-	
CD & Video	-	-	-	-	-	-	
Others (specify)	-	-	-	-	-	-	

4.4 Technology up gradation (overall)

	Total Computers	Computer Labs	Internet	Browsing Centres	Computer Centres	Office	Depart- ments	Others
Existing	07	-	01	-	-	02	05	-
Added	-	-	-	-	-	-	-	-
Total	07	-	01	-	-	02	05	-

4.5 Computer, Internet access, training to teachers and students and any other programme for technology upgradation (Networking, e-Governance etc.)

nil

4.6 Amount spent on maintenance in lakhs :

i) ICT

ii) Campus Infrastructure and facilities

iii) Equipments

iv) Others

1.5 lakh
.50 lakh
.60 lakh
-
2.6 lakh

Total:

Criterion – V 5. Student Support and Progression

5.1 Contribution of IQAC in enhancing awareness about Student Support Services

students are being made aware through NSS, sports, yoga, health education etc.

5.2 Efforts made by the institution for tracking the progression

5.3 (a) Total Number of students	UG	PG	Ph. D.	Others	
	1212	76	0	94	
(b) No. of students outside the state	e	Nil			
(c) No. of international students		Nil			
Men No % 495 36 Women		No 88			

	Last Year							Т	his Yea	ır	
General	SC	ST	OBC	Physically Challenged	Total	General	SC	ST	OBC	Physically Challenged	Total
914	396	09	213	0	1532	761	401	07	213	0	1382

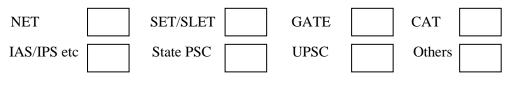
Demand ratio

Dropout %


5.4 Details of student support mechanism for coaching for competitive examinations (If any)

Career and counselling cell.	
No. of students beneficiaries	Nil

5.5 No. of students qualified in these examinations



5.6 Details of student counselling and career guidance



5.7 Details of campus placement

	On campus		Off Campus
Number of Organizations Visited	Number of Students Participated	Number of Students Placed	Number of Students Placed

5.8 Details of gender sensitization programmes

NSS units/volunteers organised women health and health	
education awareness programmes.	

5.9 Students Activities

5.9.1 No. of students participated in Sports, Games and other events

State/ University level	01	National level	-	International level	-
No. of students participa	nted in cu	ltural events			
State/ University level	-	National level	-	International level	-

5.9.2 No. of medals /awards won by students in Sports, Games and other events

Sports : State/ University level	-	National level	-	International level	-
Cultural: State/ University level	-	National level	-	International level	-

5.10 Scholarships and Financial Support

	Number of students	Amount
Financial support from institution	Nil	Nil
Financial support from government	452	1412570/-
Financial support from other sources	Nil	Nil
Number of students who received International/ National recognitions	Nil	Nil

5.11 Student organised / initiatives

Fairs	: State/ University level	-	National level	-	International level	-
Exhibition	n: State/ University level	-	National level	-	International level	-
5.12 No	. of social initiatives unde	rtaken by	the students	-		
5.13 Majo	or grievances of students (i	f any) red	lressed:			

Criterion – VI

6. Governance, Leadership and Management

- 6.1 State the Vision and Mission of the institution
 - To improve education quality.
 - To Increase the equal opportunity for all.
 - To Increase Skill development.

6.2 Does the Institution has a management Information System

Nil

- 6.3 Quality improvement strategies adopted by the institution for each of the following:
 - 6.3.1 Curriculum Development



6.3.2 Teaching and Learning

Teaching and learning materials like ppt, models are utilized. apart from prescribe syllabus current issues are taught.

6.3.3 Examination and Evaluation

students are taught not only to face main examination , but are taught to face competition exams.

6.3.4 Research and Development

Dissertation for PG students.

6.3.5 Library, ICT and physical infrastructure / instrumentation

New books are purchased to improve the educational quality.

- 6.3.6 Human Resource Management
- 6.3.7 Faculty and Staff recruitment

Nil

Nil

6.3.8 Industry Interaction / Collaboration

Nil

6.3.9 Admission of Students

meritwise adn	nission for stude	ents.	
6.4 Welfare schemes for	Teaching Non teaching Students	✓	
6.5 Total corpus fund generated	-		
6.6 Whether annual financial audit	has been done	Yes	No

6.7 Whether Academic and Administrative Audit (AAA) has been done?

Audit Type	External		External		Inter	rnal
	Yes/No	Agency	Yes/No	Authority		
Academic	No					
Administrative	No					

6.8 Does the University/ Autonomous College declares results within 30 days?

	For UG Programmes	Yes No	\checkmark
6.9 What efforts are	For PG Programmes made by the University/ Auto	Yes No vonomous College for Exa	
Nil			

6.10 What efforts are made by the University to promote autonomy in the affiliated/constituent colleges?

Nil

6.11 Activities and support from the Alumni Association

Nil

6.12 Activities and support from the Parent – Teacher Association

Suggestions & feed back for discipline and quality improvment.

6.13 Development programmes for support staff

6.14 Initiatives taken by the institution to make the campus eco-friendly

tree plantation and campus cleanliness programmes are regularly conducted.

Criterion – VII

7. Innovations and Best Practices

7.1 Innovations introduced during this academic year which have created a positive impact on the functioning of the institution. Give details.

Nil

7.2 Provide the Action Taken Report (ATR) based on the plan of action decided upon at the beginning of the year

Nil

7.3 Give two Best Practices of the institution (please see the format in the NAAC Self-study Manuals)

Use of teaching learning materials to create interest among students.

*Provide the details in annexure (annexure need to be numbered as i, ii,iii)

Yes

No 1

7.4 Contribution to environmental awareness / protection

Students participate in awareness programmes & plantation to make environment eco friendly.

7.5 Whether environmental audit was conducted?

7.6 Any other relevant information the institution wishes to add. (for example SWOT Analysis)

Strength:

- 1. Sufficient land and environment for higher education.
- 2. Adequate infrastructure.

Weakness:

1. lack of student centric facilities(canteen, gymnasium, reading room etc.)

8. Plans of institution for next year

Merit wise admission procedure.

80% attendance compulsory for UG & PG.

Seminar, Group discussion and presentation for UG and PG.

Name Dr. Jyoti Niwas Pant

Signature of the Coordinator, IQAC

Name 🖇

Signature of the Chairperson, IQAC

Annexure-01

Minutes of IQAC Meeting

Session 2013-14 Dated ----23/08/2013

Today on 23/08/2013, the first quarterly meeting of IQAC for the academic session 2013-14 was held under the chairmanship of the Principal of the college. Following members were present in the meeting-

Dr. Aditya Prakash

Sri Sanjay Kumar

Dr J N Pant

Dr. M S kutiyal

Dr. leeladhar Misra

At the outset, members were told about the actions taken /work done during the last session.

It was informed that teaching plans were prepared by the teachers of their respective subjects and on the basis of teaching plans, the syllabus was completed.

The magazine of the college was published after a gap of three year.

College teams of volley ball, hand ball, table tennis, cricket and badminton were given the opportunity to participate in intercollegiate competition organized by the University for Encouragement of sports among students.

White wash of the old building was done and flower pots were placed around gallery.

Minutes of the meeting-----

1 the committee resolved that admissions shall be given strictly on the basis of merit and within prescribed limit.

2 Co-curricular / extra-curricular and sports activities should organized to create positive environment..

3-Attempts should be made to involve students in various social awareness programmes through NSS.

4-Use of polythene should be discouraged and smoking shall be strictly prohibited in the college premise.

5. Bhivageey Parishad should be activated to organize speech competition, poster competition etc.

6- Parking facility should be made available to students for their vehicles.

7-Annual cultural function should be organized and student union should be Involve in every aspect of it.

8- One sport event of University level (inter-collegiate) should be organized in the college and more and more college teams should be given opportunities to take part in various intercollegiate sport events organized by the University
9 - Their also a need to take repair works –floor mending, window pan and

glass work etc

At the end Dr J N pant expressed his gratitude and moved a vote of thanks.